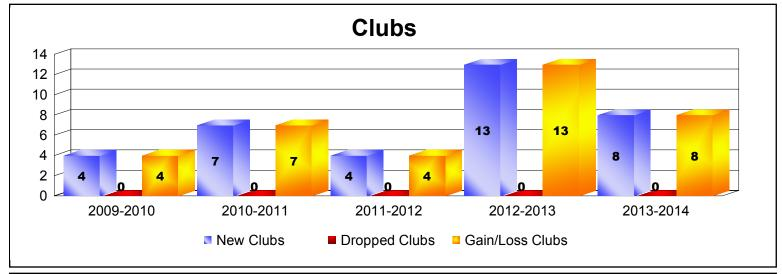
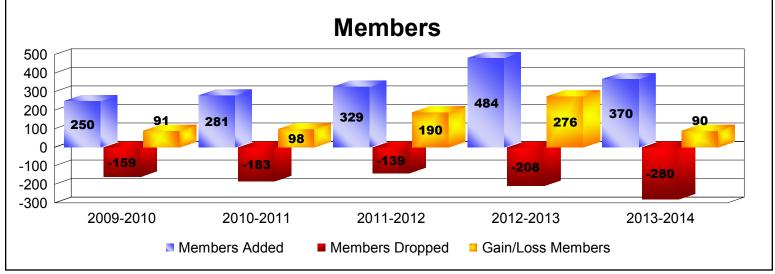
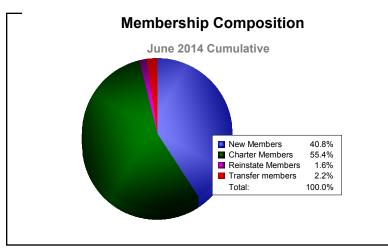
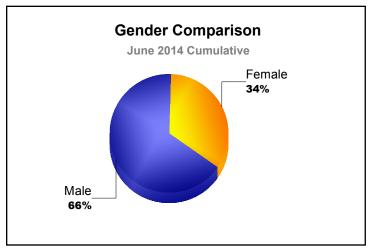
District 322C4 As of June 2014 Cumulative

Year	New Clubs	Dropped Clubs	Gain/ Loss Clubs	New Members	Charter Members	Reinstate Members	Transfer Members	Total Member Added	Total Members Dropped	Gain/ Loss Members
2009-2010	4	0	4	163	82	3	2	250	-159	91
2010-2011	7	0	7	117	144	20	0	281	-183	98
2011-2012	4	0	4	188	109	26	6	329	-139	190
2012-2013	13	0	13	185	272	23	4	484	-208	276
2013-2014	8	0	8	151	205	6	8	370	-280	90
Average	7	0	7	161	162	16	4	343	-194	149









MBR0065 Page 1 of 1 9/2/2014 12:31:39PM